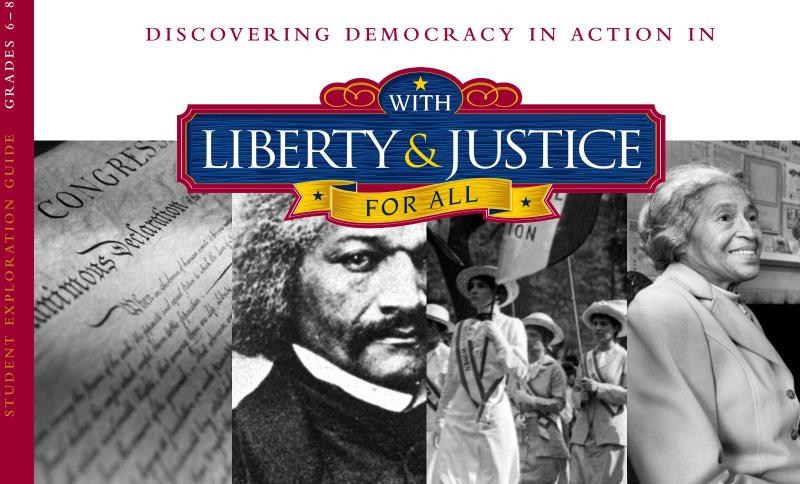
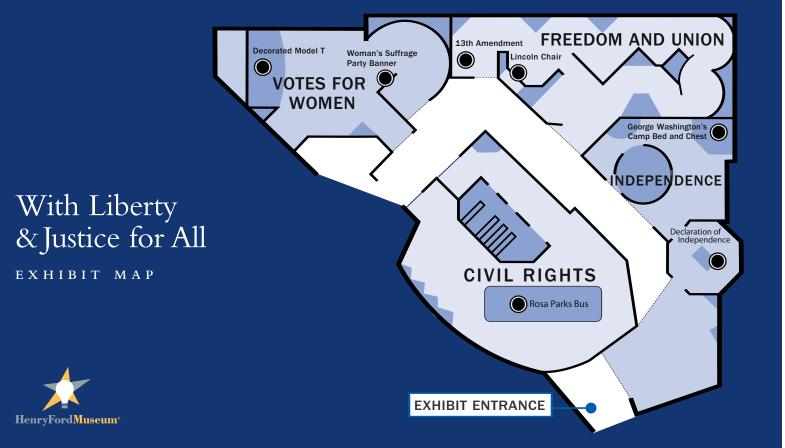
If found, please return to the future civic leader below:



20900 Oakwood Boulevard
Dearborn, Michigan 48124
www.TheHenryFord.org





Use this information with the Discovering Democracy in Action in With Liberty and Justice For All Teacher's Guide: Looking at Evidence and Taking Sides at www.historyfieldtrips.org



STUDENT EXPLORATION GUIDE GRADES 6-8: LOOKING AT EVIDENCE AND TAKING SIDES

This exhibit is filled with the words, actions and artifacts of individuals and groups who shaped, disagreed with and reshaped our greatest American invention— the Declaration of Independence.

- \star Be a part of the stories and struggles for freedom, liberty and justice.
- ★ Discover and investigate evidence about these stories and struggles.
- \star Talk and think about these questions:
 - What individuals and groups took a and justice?
 - What words and actions were used to take a stand and take sides in the struggle for liberty and justice?

What individuals and groups took a stand and took sides in the struggle for liberty

Independence

TAKING A STAND—Investigate both sides of the story:

PRO-INDEPENDENCE	ANTI-INDEPENDENCE
This side believed	This side believed
How did this side communicate their position on independence?	How did this side communicate their position on independence?
List evidence, facts and examples that support their stand or side.	List evidence, facts and examples that support their stand or side.
Other interesting facts or observations?	Other interesting facts or observations?
other interesting facts of observations:	Cutor interesting facts of observations:

Use this information with the Discovering Democracy in Action in With Liberty and Justice For All Teacher's Guide: Looking at Evidence and Taking Sides at www.historyfieldtrips.org

LEADERS AND AGITATORS


Find examples of two individuals who took sides and took big risks in the struggle for freedom.

•••	

CONSEQUENCES OF TAKING SIDES

Find the Declaration of Independence and discover who the signers were. Investigate what happened to some of the signers.

NAME?	CONSEQUENCES?	WHAT
		••••



TO SEE & DO

INDEPENDENCE

- □ It's Common Sense (VIDEO IN TAVERN)
- □ Editing the Declaration of Independence (INTERACTIVE WALL)
- □ "The Signers— 55 Remarkable Men" (INTERACTIVE WALL)
- □ "Washington's Road to Success" (INTERACTIVE TIMELINE)
- □ "Test Your Constitution IQ!" (COMPUTER INTERACTIVE)



George Washington inaugural button. about 1789.

Freedom and Union

TAKING A STAND—Investigate both sides of the story:

PRO-SLAVERY	ANTI-SLAVERY
This side believed	This side believed
How did this side communicate their position on slavery?	How did this side communicate their position on slavery?
List evidence, facts and examples that support their stand or side.	List evidence, facts and examples that support their stand or side.
Other interesting facts or observations?	Other interesting facts or observations?

Use this information with the Discovering Democracy in Action in With Liberty and Justice For All Teacher's Guide: Looking at Evidence and Taking Sides at www.historyfieldtrips.org

	,
Find the interactive	timeline of President Lincoln's Journey
What did Lincoln's s	upporters say about him?
	opponents say about him?
SEPTEMBER 1	1, 1851— CHRISTIANA, PENN
	t involved runaways, slave holders, free black
Step into a story tha small town in Pennsy	t involved runaways, slave holders, free black ylvania.
Step into a story tha small town in Pennsy What happened?	t involved runaways, slave holders, free black ylvania.
Step into a story tha small town in Pennsy What happened?	t involved runaways, slave holders, free black ylvania.
Step into a story tha small town in Pennsy What happened?	t involved runaways, slave holders, free black ylvania.

ONE LEADER MANY OPINIONS

President Abraham Lincoln meets with Major General George B. McClellan and others on October 3,1862.

WITH LIBERTY AND JUSTICE FOR ALL STUDENT EXPLORATION GUIDE GRADES 6-8

NSYLVANIA

s and white neighbors in a

TO SEE & DO

FREEDOM AND UNION

- Christiana Revolt Experience
- □ Frederick Douglass Speaks Out (AUDIO INTERACTIVE)
- □ Listen to a War Time Song (AUDIO INTERACTIVE)
- \Box Hear the Gettysburg Address (AUDIO)
- □ "President Lincoln's Journey" (INTERACTIVE TIMELINE)



Votes for Women

TAKING A STAND—Investigate both sides of the story:

PRO-SUFFRAGE	ANTI-SUFFRAGE
This side believed	This side believed
How did this side communicate their position on suffrage?	How did this side communicate their position on suffrage?
List evidence, facts and examples that support their stand or side.	List evidence, facts and examples that support their stand or side.
Other interesting facts or observations?	Other interesting facts or observations?

TWO LEADERS, TWO STYLES, ONE SIDE

Describe Carrie Chapman Catt's leadership style...

Which leader would you have followed?

CONSEQUENCES OF TAKING SIDES

Investigate what the consequences were for some of the individuals who took a stand in the struggle for liberty and justice for women.

NAME?	ACTIONS?	CONSEQUENCES?	wн
			•••••

Use this information with the Discovering Democracy in Action in With Liberty and Justice For All Teacher's Guide: Looking at Evidence and Taking Sides at www.historyfieldtrips.org

Describe Alice Paul's leadership style...


TO SEE & DO

VOTES FOR WOMEN

- □ Early Women's **Rights** Movement (3-PART VIDEO)
- \square "Join the Movement/ How Far Would You Go for the Cause?" (COMPUTER INTERACTIVE)
- □ "Jailed for Freedom" Experience (VIDEO IN JAIL CELL))



Women's Suffrage Parade in New York City, about 1915.



Civil Rights Movement

TAKING A STAND—Investigate both sides of the story:

PRO-SEGREGATION	ANTI-SEGREGATION
This side believed	This side believed
How did this side communicate their position on segregation?	How did this side communicate their position on segregation?
List evidence, facts and examples that support their stand or side.	List evidence, facts and examples that support their stand or side.
Other interesting facts or observations?	Other interesting facts or observations?
Other interesting facts of observations:	Other interesting facts of observations:

Use this information with the Discovering Democracy in Action in With Liberty and Justice For All Teacher's Guide: Looking at Evidence and Taking a Stand at www.historyfieldtrips.org

LEADERS AND AGITATORS

Find examples of two individuals who took sides and took big risks in the struggle for liberty and justice.

NAME	THE SIDE I TOOK WAS	I TOOK THIS SIDE BECAUSE	THE RISK I TOOK WAS

ROSA PARKS BUS EXPERIENCE

Step on the bus and imagine that historic day on December 1, 1955.

What did Rosa Parks and the Montgomery Bus Boycotters believe?

What were the consequences of their beliefs and actions?

TO SEE & DO

THE CIVIL RIGHTS MOVEMENT

- □ Segregation and Accomplishment (VIDEO IN SEGREGATED WAITING ROOM)
- □ Rosa Parks Bus Experience
- □ Choose a Freedom Song (AUDIO INTERACTIVE)
- □ Civil Rights Evening News (VIDEO)
- □ "Edit the News" (COMPUTER INTERACTIVE)

